Community College Benefits and Local Opportunities




Dr. Melissa Day January 13, 2023



Provide an overview of community colleges and their impact within Pennsylvania.



Detail the benefits of attending Dedicated
Centers of the
Luzerne County
Community College
for students and their families.



Share Early College opportunities for local students at the Greater Susquehanna Center.

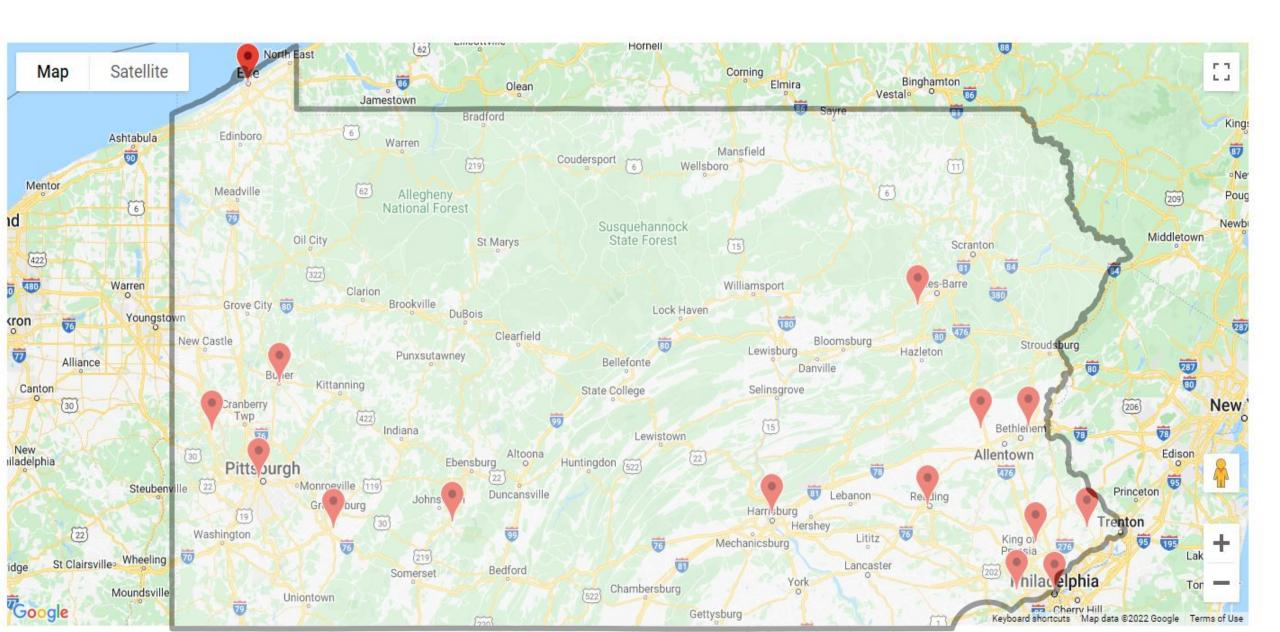
Take Action

About ▼

Find A Community College

Resources *

Enter Your Email Address Signup



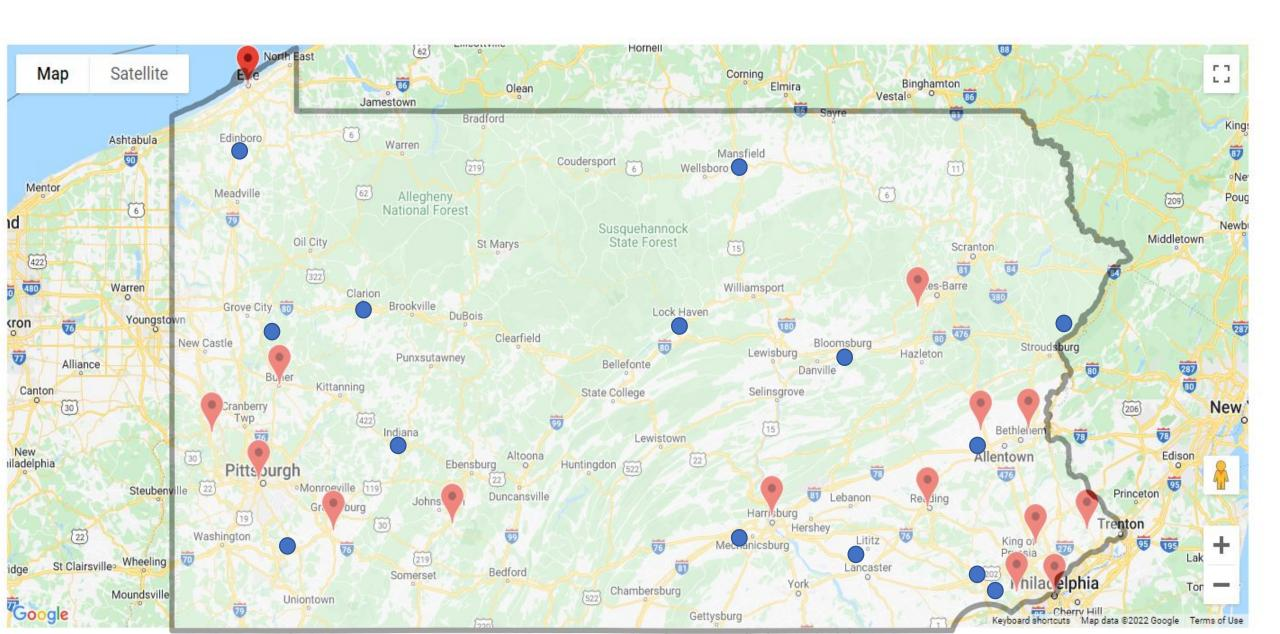
Take Action

About ▼

Find A Community College

Resources •

Enter Your Email Address Signup



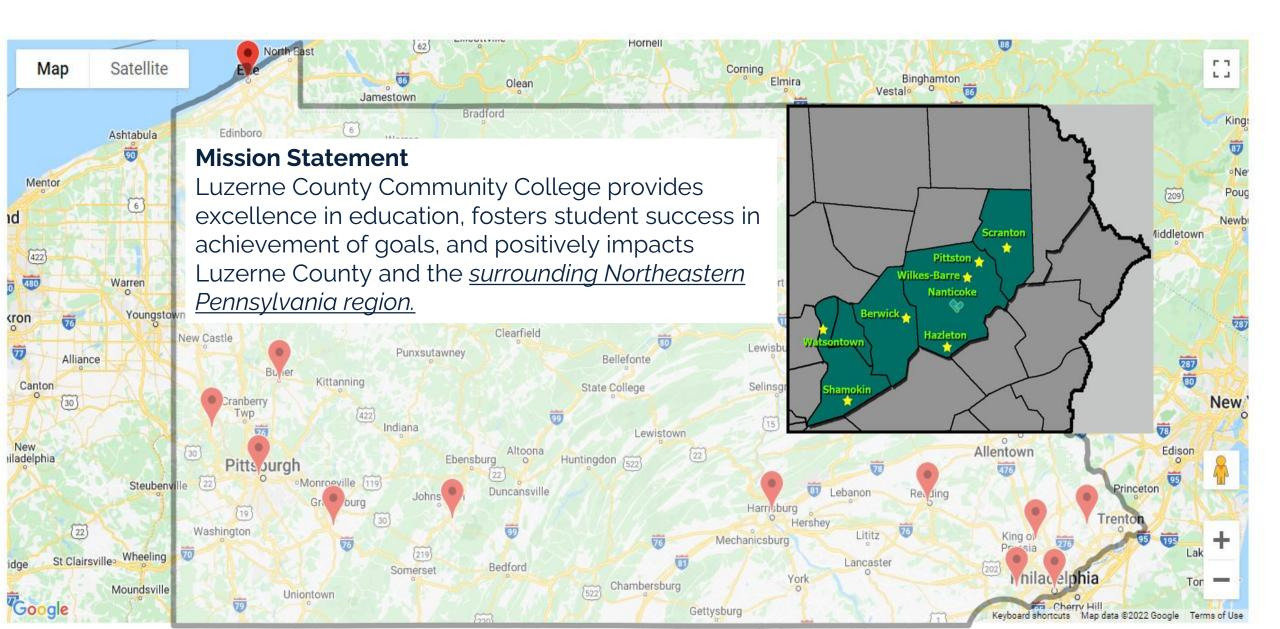
Take Action

About ▼

Find A Community College

Resources 🕶

Enter Your Email Address Signup



LCCC Accessibility

3 of 7 off-campus sites are in this region



Berwick Center

107 S. Market Street Berwick, PA 18603 800.377.5222, ext. 7280



Greater Susquehanna Center

1110 Main Street Watsontown, PA 1777 800.377.5222, ext. 7296



Northumberland Regional Higher Education Center

Shamokin, PA 17872 800.377.5222, ext. 7290 Lori Laniewski, Director



https://youtu.be/d35m9UF vOE

LCCC Early College Costs

On HS Campus

Taught by HS faculty who are approved as adjunct LCCC instructors

\$135 tuition plus \$20 fee for 3-credit course

Online

Taught by LCCC faculty but can be completed anywhere

\$210 tuition plus \$60 fee for 3-credit course

On LCCC Campus

Taught by LCCC faculty at Dedicated Centers or Main Campus

\$210 tuition plus \$20 fee for 3-credit course



LCCC Early College Costs

On HS Campus

\$155 per 3-credit course **Online**

\$270 per 3-credit course On LCCC Campus

\$230 per 3-credit course



LCCC Affordability

Comparison with 4-Year Colleges and Universities

School	Luzerne County	Bloomsburg	Penn State	Susquehanna
	Community College	University	University	University
Tuition & Fees per year	\$6000	\$10,982	\$18,368	\$52,060

https://www.bloomu.edu/admissions-aid/tuition-fees-and-ways-pay

http://tuition.psu.edu/tuitiondynamic/tabledrivenrates.aspx?location=up

https://www.susqu.edu/admission-and-aid/tuition-and-financial-aid/tuition-and-fees/



LCCC Transferability

Articulation and Dual Admission Agreements

Dual Admission Agreements with many local colleges and universities:

- Bloomsburg University
- East Stroudsburg University
- Marywood University
- Misericordia University
- Susquehanna University
- King's College
- Temple University
- University of Scranton
- Wilkes University







EARLY COLLEGE HEALTH SCIENCE FALL 2022 SCHEDULE



10:15am-11:40am: English Composition

12:30pm-1:50pm: Computer Literacy & App Online

TUESDAY

10:15am-11:35am: Basic Statistics

12:45pm-2:05pm: Fundamentals of Speech

Wednesday

10:15am-11:40am: English Composition

12:30pm-1:50pm: Computer Literacy & App Online

THURSDAY

10:15am-11:35am: Basic Statistics

12:45pm-2:05pm: Fundamentals of Speech

FRIDAY

10:15am-1:00pm: Anatomy & Physiology

1:30pm-3:20pm: Anatomy & Physiology Lab



For information on Early College enrollment, please contact Maria DeLucca at mdelucca@Luzerne.edu or 570.740.0482.

For information regarding the Greater Susquehanna Center offerings or the scholarships available for this program, please contact Melissa Day, mday@Luzerne.edu or 570.740.0820.



1100 Main Street Watsontown, PA 570.740.0296 Early College courses are \$65.00 per credit plus a \$15 fee. Each course offered M-Th receives 3 credits. Friday's class receives 4 credits because of the lab. The total cost for all 16 credits offered is \$1,115.00.

A limited number of scholarships are available for students in the CSIU region.